

Techniques of reduction (2) Distraction

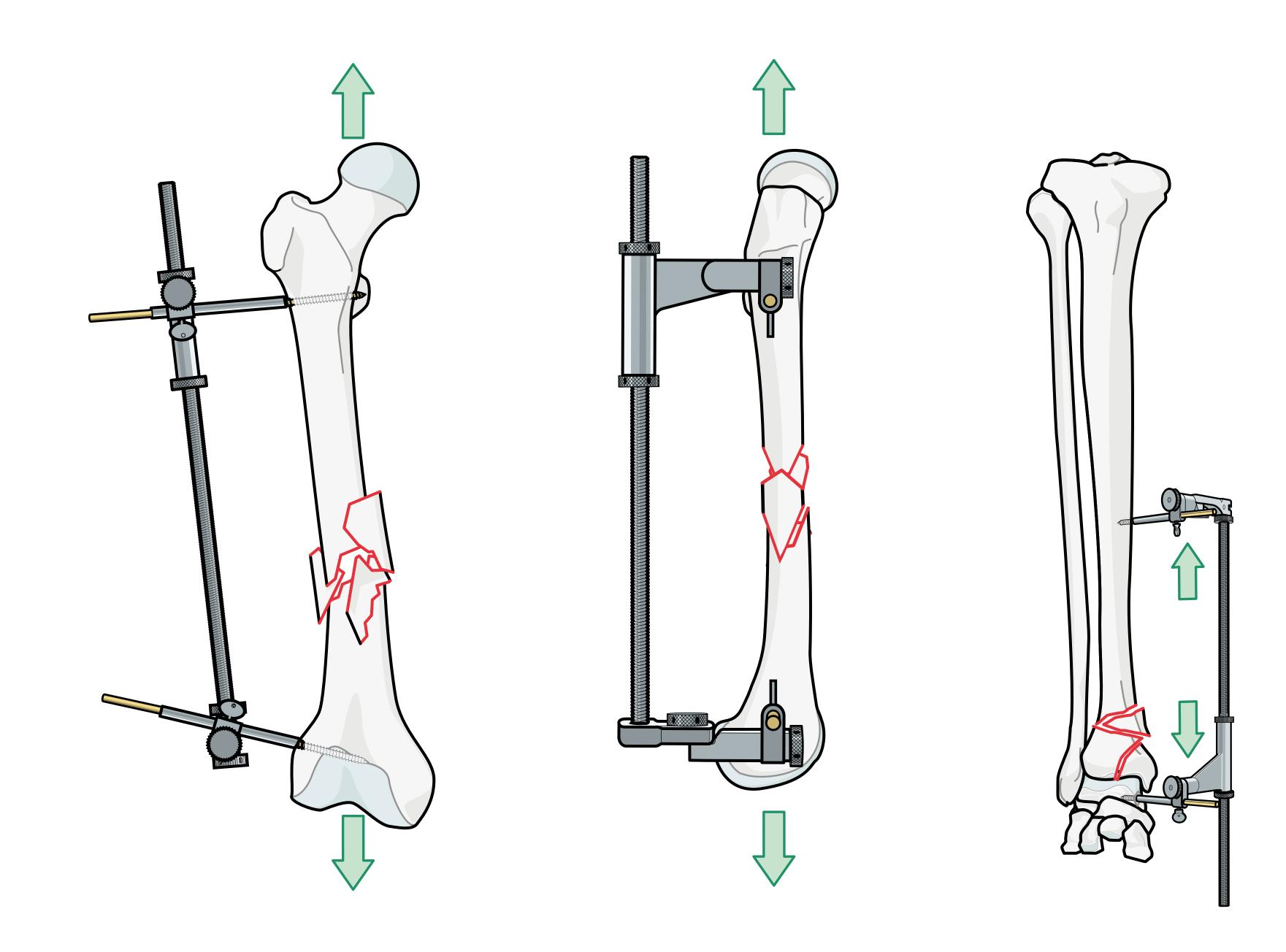


Femoral distractor

- **1** Connect the femoral distractor to the Schanz screws
- **2** Use alternative Schanz screws as joy sticks
- **3** Explore various functions of the femoral distractors, also in combination with joy sticks
- **4** Use an external fixator as reduction instrument

Learning objectives

- Demonstrate use of a femoral distractor as a reduction tool
- List instances in which a distractor is indicated




• Explain use of external fixator for reduction


External fixator as reduction tool

0

Take-home message

- Distraction uses soft-tissue attachments to fragments for indirect reduction
- The femoral distractor is a powerful and versatile distraction/reduction tool
- Tools of reduction serve to preserve vascularity





station F1/1 | version 2.2 | 01.11.2019